# TEA [CAMELLIA SINENSIS (L.) KUNTZE] LEAF COMPOST AMELIORATES THE ADVERSE EFFECTS OF SALINITY ON GROWTH OF CLUSTER BEANS (CYAMOPSIS TETRAGONOLOBA L.)

# RAFAT SAEED<sup>1\*</sup>, PARAS SHAH<sup>1</sup>, AMEER AHMED MIRBAHAR<sup>2</sup>, BUSHREEN JAHAN<sup>1</sup>, NAEEM AHMED<sup>3</sup>, MOHAMMAD AZEEM<sup>3</sup> AND RAFIQ AHMAD<sup>3</sup>

<sup>1\*</sup>Department of Botany, Federal Urdu University of Arts, Science and Technology, Karachi, Pakistan
<sup>2</sup>State Key Laboratory of Plant Cell and Chromosome Engineering, Institute of Genetics and Developmental Biology, Chinese Academy of Sciences, Beijing, China.
<sup>3</sup>Biosaline Research Laboratory, Department of Botany, University of Karachi, Pakistan

<sup>\*</sup>Corresponding author: rafat\_saeed@vahoo.com

#### Abstract

The pot experiment was carried out to evaluate the effect of tea compost on plant growth under salinity. Plants were grown in clay pots filled with sandy loam soil and irrigated by saline water (0, 50 and 100mM NaCl) with and without tea compost amendments. Soil evapotranspiration (ET), vegetative and reproductive growth and biochemical parameters were studied in this experiment. ET rate was increased with increasing salinity, whereas, it decreased with application of tea compost under all salinity. Vegetative (shoot height, number of leaves, fresh and dry biomass) and reproductive (number of seeds per plant) growth significantly decline under increasing salinity levels. Tea compost treatment helped in improving all these parameters. Total photosynthetic pigments (chlorophyll a, b, carotenoids and total chlorophyll content) showed reduction under raising salinity levels, while betterment was recorded with application of tea compost. Organic solutes (soluble sugars, proteins, free amino acids and phenolic content) increased with increasing salinity (50-100mM NaCl). Increased soluble sugars were found with tea compost treatment under non-saline control and decreased in salinity. Soluble proteins, amino acids and phenolic content increased with application of tea compost under both control and salinity. It is concluded that tea compost treatment is found to cope with salinity stress and improve plant growth and biochemical parameters by diluting the hazardous effects of salinity.

Key words: Salinity, Tea leaves compost, Growth, Guar, Evapotranspiration, Photosynthetic pigments.

### Introduction

Excessive salts in soil leads to increased salinity in agricultural lands. Salinity is a global problem which results reduction in agricultural crops productivity. Plant growth inhibition varies due to nature and properties of salts in each climatic zone, but severity is confined in arid and semi-arid zones (Rengasamy, 2006). In Pakistan, 16.2 Mha land is irrigated, from which more than 6.7 Mha are affected by salts with different levels of salinity. Increased salts in rhizosphere may inhibit the growth of plant either through osmotic inhibition of water by roots or specific in effects due to which toxicity occur (Saqib, 2012). Decrease in rate of photosynthesis, reduction in cell expansion and leaf area under salinity is well studied (Ashraf *et al.*, 2012) also decreased supply of enzymes (like photosynthase) and hormones (Apel & Hirt, 2004).

Among the various salinity management practices, soil amendments, composting and mulching are well known methods to raising fields. Partially decomposed organic mulch improves plant growth under salinity (Saeed & Ahmad, 2009; 2013). Compost is an organic material which decomposes and improves physicochemical properties of soil. Municipal solid waste (MSW) is the common organic compost help to ameliorate the effects of salinization (Lakhdar et al., 2009). There are several composts available for bedding of the seasonal plants. Application of vermicompost tea improved biological properties of a peat-perlite media to grow plants in greenhouse and field conditions (Pant et al., 2011). Compost tea is a liquid extract of compost which adds valuable soil amendments and affects the plant growth (Gharib et al., 2008). Compost tea can be applied to the soil or directly to the plant as a foliar spray, that provide nutrients for foliar or soil application.

Coffee (Coffea arabica L.) and tea (Camellia sinensis (L.) Kuntze) are familiar beverages and considered as a medicine since the ancient times to polyphenolic contents and having high amount of metal chelating substances that may remain in the wastes when extracted with hot water (Morikawa & Saigusa, 2008). In some studies reported that tea has been associated in reducing risk of heart disease and cancers, anti-allergic action and antimicrobial properties (Paola et al., 2005). Tea has the complex chemical composition, contain polyphenols, alkaloids (caffeine, theophyline and theobromine), amino acids, carbohydrates, proteins, chlorophylls, volatile compounds, minerals, trace elements and other unknown compounds, from all of these compounds, polyphenols are essential bioactive molecules of the tea (Cabrera et al., 2003). When, tea mixed with the soil, it improves the nutrient retention of the soil which can stimulate the plant growth. The increasing amount of the nutrients when available to the root system leads to a stronger and healthier plants. Azza et al. (2010) reported that due to presence of soluble nutrients in compost tea and their extracts plant growth was enhanced.

Clusture beans (*Cyamopsis tetragonoloba* (L.) Taub) is commonly known as guar belongs to the family Fabaceae. Due to the benefits of the guar, it is cultivated as an important leguminous crop in Pakistan. An area under cultivation of Guar is about  $242.6 \times 103$  hectares, and seed production is about  $220.7 \times 103$  tons/year with an average yield of 909.7 kg/ha (Anon., 1993). It is used for human consumptions as vegetable, forage for cattle and it is also well known as green manure crop. The guar plants have

nitrogen fixing bacteria in their root nodules which enhance the soil fertility by adding nitrogen in the soil. Their seeds are the great source of galactomannan gum, which is used for paper manufacturing, food processing, textile printing and in pharmaceutical industries. This guar gum is also used in food as thickeners and in pharmaceutical (Raymond *et al.*, 2009). The present study is designed to determine the effect of tea leaves compost on growth and biochemical content of cluster beans (guar) plants.

#### **Materials and Methods**

Present study was conducted in completely blocked designed in Department of Botany at Federal Urdu University of Arts, Science and Technology, Karachi. Used tea of the single brand was collected from the offices and homes for composting. This tea was kept wet for decomposition about 3 months after then used in experiment (100 g in 1 Kg soil). Surface sterilized seeds of cluster beans were sown in clay pots having diameter 16cm and depth 14cm with basal hole for leaching. Pots were filled by one Kg sandy loam soil and cow dung manure (1:9). Initially plants were irrigated with tap water (non-saline control), later salinity treatments were started by acclimatizing through 10 mM NaCl to the desired salinity (50 mM and 100 mM NaCl solutions).

Amount of irrigation water and Evapotranspiration (ET) was calculated as Ünlükara *et al.* (2008).

$$I = \{(W_{bi} - W_{fc}) / \rho w\} / 1 - LF$$

where, I is amount of irrigation water applied (litre), LF is the leaching fraction {30% (at which  $EC_w = EC_e$ ) as proposed by Ayers & Westcot (1989)},  $W_{fc}$  is the pot weight at field capacity (kg),  $W_b$  is the pot weight before irrigation, and  $\rho_w$  is density for water (1.0 kg/litre).

Weight of each pot (containing growing plants) of different saline conditions and treatment were recorded before and after irrigation. Use the following formula was used to calculate ET.

$$E T = (I - D) + (W_b - W_e) / \rho_w$$

where, I is amount of irrigation water applied, D is amount of drained water,  $W_b$  and  $W_e$  are the pot weights (g) at the beginning and at the end of the experiment, respectively,  $\rho_w$  is water density (1.0 kg/litre),

Electrical conductivity of saturated soil extracts was recorded by EC meter (Adwa, AD 32/31, UK).

**Plant material:** Plants were harvested after 45 days of the treatments and growth parameters viz., shoot height (cm), fresh and dry biomass (g) was recorded. Leaf samples were collected from each plant and biochemical contents were determined as,

Photosynthetic pigments (chlorophyll contents by Arnon, 1949; and carotenoids by Duxbury & Yentsch, 1956) were determined in 0.1g leaf tissue extracted in 80% acetone, absorbance was recorded by spectrophotometer

Chla =	12.7 A <sub>663</sub> – 2.69 A <sub>645</sub> / W * V
Chlb =	2.9 A <sub>663</sub> – 4.68 A <sub>645</sub> / W * V
Total Chl =	20.2 A <sub>663</sub> + 8.02 A <sub>645</sub> / W * V
$Carotenoid_{x+c} =$	$7.6 A_{480} - 2.63 A_{510} / W * V$

The soluble sugars in alcoholic extracts were estimated by the method of Yemm & Willis (1954). 0.1g leaf tissues were macerated in 5ml ethanol. It was boiled in water bath for 10-15min and allowed to cool at room temperature. One ml of extract was added in 5ml of freshly prepared Anthrone reagent and boiled for 30 minutes. Cool at room temperature and recorded the absorbance at 620 nm against reagent blank by spectrophotometer (JENWAY 6305). Amount of soluble sugars was calculated from standard curve in mg glucose g<sup>-1</sup> fresh weight.

Total phenolic content was estimated according to Iqbal *et al.* (2005). One ml ethanolic extract of leaves was added in 5ml of Folin reagent (1:9 in distilled water). Mixed well and added 4ml of 7.5% Na<sub>2</sub>CO<sub>3</sub>. The samples were incubated at room temperature for 30 minutes. The absorbance was measured at 765nm against reagent blank by spectrophotometer. The amount of phenols expressed in mg of Galic acid g<sup>-1</sup> F.wt.

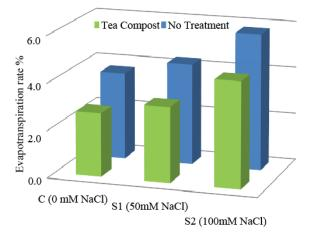
Total soluble proteins were estimated according to the method of Bradford (1976). 0.1g of leaf tissues were macerated in four ml of chilled sodium phosphate buffer (pH 7.0), centrifuged and adjust final volume as 10ml. 05ml of diluted Bradford Reagent (1:5) was added in 0.1 ml of extract. Absorbance was recorded at 595 nm after 30 minutes incubation at room temperature by spectrophotometer. The protein content in the tissue was determined by using standard curve of BSA (Bovin Serum Albumin) and expressed in mg g<sup>-1</sup> F.wt.

Total free amino acids were determined by the ninhydrin method of Hamilton & Vanslyke (1943). One ml of sample extract (prepared as proteins) was mixed with one ml of 10% pyridine and one ml of 2% ninhydrin solution. The samples were boiled for 30 minutes and cooled at room temperature. The absorbance was measured at 570 nm and free amino acids were calculated from standard curve of leucine in mg  $g^{-1}F.wt$ .

Analysis of variance and Duncan's multiple range tests (Duncan, 1955) for the means at  $LSD_{0.05}$  were performed by SPSS ver. 20 (Anon., 2011).

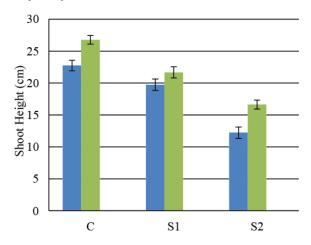
# **Results and Discussion**

The effects of saline water irrigation and tea compost treatment on the evapotranspiration rate is given in Fig. 1. The present study showed significant increase in evapotranspiration (ET) rate at higher salinities (F = 39.194, p<0.0001) without tea compost treatment. Whereas, decrease was recorded due to tea compost treatment (F = 19.135, p<0.0001) under both non-saline control and salinity. Interaction of salinities and tea compost treatment was found significant (F = 3.305, p<0.05). The decrease in ET resulted increase in growth and yield of the plant and conserved moisture in plants as compared to control. Increased water use efficiency was reported by increasing salinity level in irrigation water (Ünlükara, 2008 and 2010).

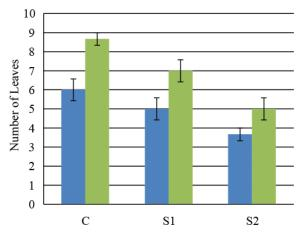


F-values at  $LSD_{0.05}$ , Salinity = 39.194\*\*\*, Treatment = 19.135\*\*\*, Salinity x Treatment =  $3.305^*$ 

Fig. 1. Effect of salinity and tea compost treatment on the rate of evapotranspiration.



F-values at LSD<sub>0.05</sub>, Salinity =  $111.777^{***}$ , Treatment =  $11.371^{**}$ , Salinity x Treatment =  $0.852^{ns}$ ,



F-values at LSD<sub>0.05</sub>, Salinity =  $34.824^{***}$ , Treatment =  $14.529^{***}$ , Salinity x Treatment =  $0.588^{ns}$ 

Fig. 2. Effect of salinity and tea compost treatment on the shoot height and number of leaves of *Cyamopsis tetragonoloba* (L.) Taub.

Effects of salinity and tea compost treatment on growth of *Cyamopsis tetragonoloba* (L.) Taub presented in Fig. 2. It showed significant decrease in shoot height and number of leaves with increased salinity levels. However, tea compost treatment resulted improved plant growth by increasing shoot height (F= 11.371, p<0.001) and number of leaves (F = 14.529, p<0.0001) under all salinity levels (0, 50 and 100 mM NaCl) as shown in Fig. 5. Kanwal *et al.* (2013) observed significant reduction in the growth and germination of mung beans at 50 mM of NaCl. Saeed & Ahmad (2013) found increased okra yield with organic mulch under non-saline as well as saline conditions. Ali, *et al.* (2014) and Pant *et al.* (2011) reported increase in number of leaves and shoot height of red beans with application of organic compost amendments.

Fresh and dry biomass of *Cyamopsis tetragonoloba* (L.) Taub. grown under salinity and treatment are presented in Fig. 3. The data showed significant decrease in fresh and dry biomass with increasing salinities (0, 50 and 100mM NaCl). Application of tea compost showed significant increase in both parameters in all irrigation regimes. The interaction of the salinity and tea compost treatment was also found significant for fresh and dry biomass (F = 2.423, p<0.01; F= 2.347, p<0.01 respectively). The results of the present study are in agreement with the findings of other workers. Haleem & Mohammed (2007) observed the reduction in fresh and dry biomass of mung bean plants under salinity. Kanwal *et al.* (2013) found decrease in biomass of mung bean plant by applying the 50mM NaCl through root medium.

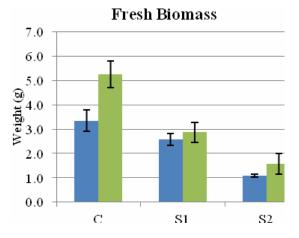
Table 1 showed significant decline in number of seeds per plant under salinity. An increase in seeds number (F = 26.737, p<0.0001) was found in plants treated with tea compost under non-saline as well as saline water irrigation. Tea compost treatment was significant for seeds production (F = 6.833, p<0.001). Several studies showed that reproductive growth or fruit yield is dependent on vegetative growth of the plants. Generally plants yield decreased with increasing salinity of the rooting medium (Saeed & Ahmad, 2013; Saeed & Ahmad, 2009; Läuchli & Grattan, 2007). Organic material incorporation in soil leads to improve soil fertility and availability of the minerals to the plants. According to Hirich et al. (2014) and Pant et al. (2011), organic amendments showed increased crop yield and productivity even under saline soil.

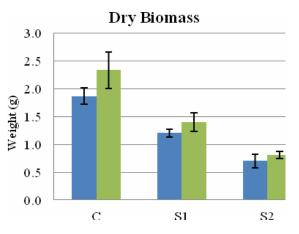
Total photosynthetic pigments (F = 915.192, p < 0.0001), Chl a (F = 764.852, p < 0.0001), Chl b (F = 378.144, p<0.0001) and carotenoids (F = 113.654, p<0.0001) decreased significantly whereas, tea compost treatment showed significant increase in all photosynthetic pigments (Fig. 3) under non-saline as well as saline water treatments. Reduction in photosynthetic pigments under salinity which ultimately affects the reduction in biomass, crop growth and yield is reported by Siddiqi et al. (2009). Present study showed reduction in chlorophyll content and carotenoids under lower salinity level (50mM) with the application of tea compost. Increased chlorophyll content with application of organic amendment under salinity was also reported in Hordeum maritimum by Lakhdar et al. (2008) and in Solanum esculentum by Saeed & Ahmad (2009). Fayed (2010) reported significant increased leaf pigment contents by foliar application of the compost tea which is decreased by its application in soil.

Salinity	Treatment	ECe Soil dSm <sup>-1</sup>	Number of seeds produced per plant (mean)
Control (0mM NaCl)	Without treatment	$1.6\pm0.088$	$54.333 \pm 4.485$
$ECiw = 0.5 dSm^{-1}$	Tea compost	$1.8\pm0.058$	$93.667 \pm 4.978$
S1 (50mM NaCl )	Without treatment	$5.2 \pm 0.153$	$33.000 \pm 3.215$
$ECiw = 3.32 \text{ dSm}^{-1}$	Tea compost	$5.4 \pm 0.176$	$45.667 \pm 1.764$
S2 (100mM NaCl)	Without treatment	$7.9 \pm 0.173$	$17.000 \pm 3.786$
$ECiw = 7.43 \text{ dSm}^{-1}$	Tea compost	$7.5 \pm 0.115$	$26.333 \pm 2.404$

Table 1. Salinity profile of rooting medium and number of seeds produced per *Cyamopsis tetragonoloba* (L.) Taub. under tea treatment.

F-Values for Number of Seeds/ plants: (S = 207.729\*\*\*, T=26.737\*\*\*, SxT = 6.833\*\*)





F-values at  $LSD_{0.05}$ , Salinity = 54.908\*\*\*, Treatment = 4.480\*, Salinity x Treatment = 2.423\*,

F-values at LSD<sub>0.05</sub>, Salinity =  $75.683^{***}$ , Treatment =  $7.971^{**}$ , Salinity x Treatment =  $2.347^{*}$ 

Fig. 3. Effect of salinity and tea compost treatment on fresh and dry biomass of Cyamopsis tetragonoloba (L.) Taub.

Plants adopt several mechanisms to enhance their tolerance and accumulate several compatible osmolytes like, sugars, amino acids, proteins, some antioxidants like carotenoid, anthocyanins and phenolics etc. The present study showed significant changes in leaf biochemical (soluble sugars, proteins, free amino acids and phenolic content) under salinity and tea compost treatment (Table 2 and Fig. 4). Total soluble sugars were significantly decreased under salinities (F = 34.509, p<0.0001). Lesser reduction in sugars was found at 100mM NaCl than at 50mM NaCl. Little increase with application of tea compost was found in non-saline control, whereas, decrease was recorded under both salinity levels (F = 0.798, P = ns). Similar results were also observed in leaves of okra (Abelmoschus esculentum (L.) Moench) grown under salinity and organic mulch treatment (Saeed & Ahmad, 2012). Generally soluble sugars in leaves were found to be higher under salinity and worked as osmoticum. Certain plants showed compartmentation or partitioning of these sugars to increase their tolerance (Pattanagul & Thitisaksakul, 2008). Our results are in agreement with others (Saeed & Ahmad, 2012 and El-Quesni et al., 2010). Organic amendments improve metabolic activities to improve crop yield. Tea compost treatment reduced the total soluble carbohydrates in the plants under higher salinity level as compared to the untreated plants (Saeed and Ahmed, 2009; Elham, 2006).

Antioxidants are the important class of the chemical compounds to provide defense against stress included anthocyanin, polyphenols, vitamin C, flavonoids, phenolics etc. (Longo & Vasapolo, 2006). The present study showed increased phenolic content (F = 18.149, p<0.0001) in the leaves of Cyamopsis tetragonoloba (L.) Taub. Tea compost treatment also showed an increase in phenolic contents (F = 0.626, P = ns) under non-saline as well as all salinity levels (Table 2). Klados & Tzortzakis (2014) found increased total phenols in Cichorium spinosum under increasing salinity. Increased phenols and polyphenols under salinity to protect against oxidative stress by salinity reported by other scientists (Klados & Tzortzakis, 2014 and Abdelhamid et al., 2010. Increased synthesis of phenolic compounds like, flavonoids and anthocyanins improve fruit quality with application of organic compost (Theunissen et al., 2010 and Zhao et al., 2009).

Proteins are the building blocks and their synthesis is directly affected by salinity. Significant reduction found in soluble proteins under increasing salinities (Table 2). Effect of tea leaves compost showed increase leaf proteins under both non-saline control and salinities (F=12.045, p<0.0001). Whereas, non-significant (F= 0.363, P = 0.832) interaction of salinity and tea leaves compost treatments was observed. Our study is in agreement with Kong-Ngern *et al.* (2005). Klados & Tzortzakis (2014) found decrease protein in perlite treatment with salinity.

Significant increase in free amino acids was found in leaves under increasing salinity levels of irrigation water. Application of tea compost revealed significant increase in control and lower salinity (50mM NaCl), whereas, reduction was noted at higher salinity (100mM NaCl). Interaction of both salinity and tea compost treatment was found significant (F = 3.319, p<0.01) on free amino acids of *Cyamopsis*  *tetragonoloba* (L.) Taub. According to Hussain *et al.* (2007) and Silva *et al.* (2008) increasing amino acids under saline conditions were due to the reduction in protein synthesis and further depletion of protein. Saeed & Ahmad (2012) have found increase in amino acids under increased salinity and little reduction was found in leaves of okra grown with organic mulch under saline water irrigation.

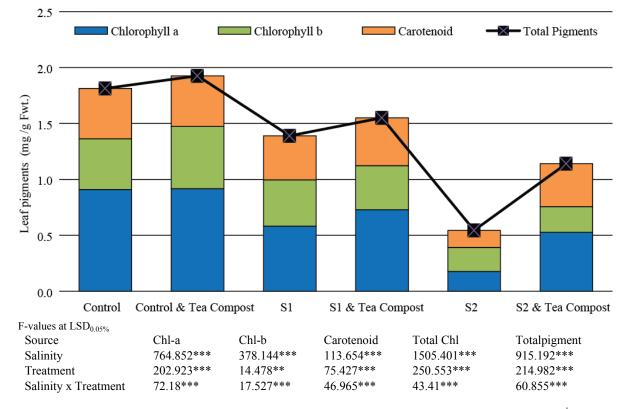


Fig. 4. Effect of salinity and tea compost treatment on photosynthetic pigments (Chlorophyll a, b, carotenoids mg g.Fwt<sup>-1</sup> and total pigments) in leaves of *Cyamopsis tetragonoloba* (L.) Taub.

Table 2. Effect of salinity and tea compost treatment on the biochemical parameters (Total soluble carbohydrates, total	
phenolic contents, proteins and amino acids) in Cyamopsis tetragonoloba (L.) Taub.	

Salinity	Treatments	Soluble sugars (mg/g Fwt.)	Phenolic content (mg/g Fwt.)	Free aminoacids (mg/g Fwt.)	Soluble proteins (mg/g Fwt.)		
Control (0mM NaCl)	Without treatment	8.400	1.000	3.500	0.367		
		$\pm 0.088$	$\pm 0.289$	$\pm 0.289$	$\pm 0.033$		
	Tea compost	8.700	1.053	4.833	0.473		
		$\pm 0.529$	$\pm 0.147$	$\pm 0.145$	$\pm 0.29$		
50mM NaCl	Without treatment	7.800	1.233	5.833	0.268		
		± 0.163	$\pm 0.049$	$\pm 0.667$	$\pm 0.021$		
	Tea compost	7.120	1.900	6.233	0.343		
		$\pm 0.150$	$\pm 0.145$	±.606	$\pm 0.015$		
100mM NaCl	Without treatment	8.200	1.377	6.567	0.230		
		$\pm 0.809$	$\pm 0.232$	$\pm 0.371$	$\pm 0.012$		
	Tea compost	7.343	1.500	5.90	0.307		
		$\pm 0.345$	$\pm 0.235$	$\pm 0.208$	$\pm 0.009$		
LSD <sub>0.05</sub>			F-values				
Salinity	-	34.509***	18.149***	8.925**	35.636***		
Treatment		0.798 <sup>ns</sup>	0.626 <sup>ns</sup>	3.739*	12.045***		
Salinity x treatment		0.678 <sup>ns</sup>	0.249 <sup>ns</sup>	3.319*	0.363 <sup>ns</sup>		




Fig. 5 (a, b & c). Effect of tea compost on the growth of *Cyamopsis tetragonoloba* (L.) Taub. under control (c), 50mM (S1) and 100mM (S2) NaCl salinity respectively.

## Conclusion

It was concluded from the present study that recycling of organic waste materials like tea from the industries, offices and homes composted and used for crop cultivation. This research could be helpful in improving salinity tolerance or avoidance mechanisms in plants under salinity.

# Acknowledgement

This research work is acknowledged to the Dean Science (Federal Urdu University of Arts, Science and Technology, Karachi) for providing funds under Mini Research Project. Biosaline Research Laboratory, Department of Botany, University of Karachi is also equally acknowledged for biochemical analysis.

# References

- Abdelhamid, M.T., M.S.H. Sadak, U.R.S. Schmidhalter and M. El-Saady. 2010. Interactive effects of salinity stress and nicotinamide on physiological and biochemical parameters on Faba bean plant. *Acta biol. Colomb.*, 18(3): 499-510.
- Ali, A., M. Sharif, F. Wahid, Z.Q. Zhang, S.N.M. Shah, Rafiullah, S. Zaheer, F. Khan and F. Rehman. 2014. Effect of composted rock phosphate with organic materials on yield and phosphorus uptake of Berseem and Maize. *Amer. J. Plant Sci.*, 5: 975-984.
- Anonymous. 1993. Agriculture, In: Pakistan Statistical Year Book. Federal Bureau of Statistics. Economic Affairs and Statistics Division, Government of Pakistan, pp. 125-170.
- Anonymous. 2011. SPSS Statistics for Windows, Version 20.0. Armonk, NY: IBM Corp. Chicago, IL).
- Apel, K. and H. Hirt. 2004. Reactive oxygen species: metabolism, oxidative stress, and signal transduction. *Annu. Rev. Plant Biol.*, 55: 373-399.
- Arnon, D.I. 1949. Copper enzymes in isolated chloroplasts. Polyphenoloxidase in *Beta vulgaris*. *Plant Physiol.*, 24: 1-15.
- Ashraf, M.Y., A.R. Awan and K. Mahmood. 2012. Rehabilitation of saline ecosystems through cultivation of salt tolerant plants. *Pak. J. Bot.*, 44(SI): 69-75.
- Ayers, R.S. and D.W. Westcot. 1989. Water Quality for Agriculture, Irrigation and Drainage Paper 29, rev. 1, Food and Agriculture Organization of the United Nations, Rome.

- Azza, A., E. El-Din and S.F. Hendaway. 2010. Effect of dry yeast and compost tea on growth and oil content of *Borago* officinalis plant. *Res. J. Agric, Biol. Sci.*, 6: 424-430.
- Bradford, M.M. 1976. A rapid and sensitive method for the quantitation of microgram quantities of protein utilizing the principle of protein-dye binding. *Anal. Biochem.*, 72: 248-254.
- Cabrera, C., R. Gimenez and C.M. Lopez. 2003. Determination of tea components with antioxidant activity. J. Agric. Food Chem., 51: 4427-4435.
- Duncan, D.B. 1955. Multiple range and multiple F tests. Biometrics 11:1-42, (<u>http://www.jstor.org/stable/i353436</u>).
- Duxbury, D. and C.S. Yentsch. 1956. Plankton pigment nomography. J. Air Pollt. Cont. Assoc., 16: 145-150.
- Elham, A.B.E. 2006. Effect of organic, bio-fertilization and plant density on yield and quality of sugar beet. Ph.D. Thesis, Fac. Agric. Alex. Univ., Egypt.
- El-Quesni, F.E.M., S.M. Zaghloul and H.S. Siam. 2010. Effect of microbien and compost on growth and chemical composition of *Schefflera arboricola* L. under salt stress. *J. Amer. Sci.*, 6(10): 1073-1080.
- Fayed, T.A. 2010. Effect of compost tea and some antioxidant applications on leaf chemical constituents, yield and fruit quality of pomegranate. World Journal of Agricultural Sciences, 6: 402-411.
- Gharib, F.A., L.A. Moussa and O. Massoud. 2008. Effect of compost and bio-fertilizers on growth, yield and essential oil of sweet Marjoram (*Marjorana hortensis*) plant. *Int. J. Agric. Biol.*, 10: 381-387.
- Haleem, A. and M.A. Mohammed. 2007. Physiological aspects of mung bean plant (*Vigna radiate* (L.) Wilczek) in response to salt stress and Gibberellic acid treatment. *Res. J. Agric. Biol. Sci.*, 3: 200-213. 233.
- Hamilton, P.B. and D.D. Van-Slyke. 1943. Amino acid determination with ninhydrin. J. Biol. Chem., 150: 231-233.
- Hirich, A., R. Choukr-Allah and S.E. Jacobsen. 2014. Deficit irrigation and organic compost improve growth and yield of quinoa and pea. J. Agron. and Crop Sci., 200(5): 390-398.
- Hussain, M.M., L.K. Balbaa and M.S. Gaballah. 2007. Salicylic acid and salinity effects on growth of maize plants. *Res. J. Agric. Biol. Sci.*, 3(4): 321-328.
- Iqbal, S., M.I. Bhanger and A. Farooq. 2005. Antioxidant properties and components of some commercially available varieties of rice bran in Pakistan. *Food Chem.*, 93: 265-272.
- Kanwal, S., M. Ashraf, M. Shahbaz and M.Y. Iqbal. 2013. Influence of saline stress on growth, gas exchange and mineral nutrients and non-enzymatic antioxidants in *Vigna radiate* (L.) Wilczek. *Pak. J. Bot.*, 45(3): 763-771.

- Klados, E. and N. Tzortzakis. 2014. Effects of substrate and salinity in hydroponically grown *Cichorium spinosum*. J. Soil Sci. & Plant Nut., 14(1): 211-222.
- Kong-Ngern, K., S. Daduang, C.H. Wongkham, S. Bunnag, M. Kosittrakuna and P. Theerakulpisuta. 2005. Protein profiles in response to salt stress in leaf sheaths of rice seedlings. *Science Asia*, 31: 403-408.
- Lakhdar, A., C. Hafsi, M. Rabhi, A. Debez, F. Montemurro, C. Abdelly, N. Jedidi and Z. Ouerghi. 2008. Application of municipal solid waste compost reduces the negative effects of saline water in *Hordeum maritimum* L. *Biores. Technol.*, 99: 7160-7167.
- Lakhdar, A., M. Rabhi, T. Ghnaya, F. Montemurro, N. Jedidi and C. Abdelly. 2009. Effectiveness of compost use in saltaffected soil. J. Hazardous Materials, 171(1-3): 29-37.
- Läuchli, A. and S.R. Grattan. 2007. Plant growth and development under salinity stress. In. Advances in molecular-breeding towards salinity and drought tolerance. (Eds.): Jenks, M.A., P.A. Hasegawa and S.M. Jain. Springer-Verlag pp. 1-31.
- Longo, L. and G. Vasapollo. 2006. Extraction and identification of anthocyanins from *Smilax aspera* L. berries. *Food Chem.* 94: 226-231.
- Morikawa, C.K. and M. Saigusa. 2008. Recycling coffee and tea wastes to increase plant available Fe in alkaline soils. *Plant* and Soil, 304: 249-255.
- Pant, B., S. Shrestha and S. Pradhan. 2011. In vitro seed germination and seedling development of *Phaius* tancarvilleae (L'Her.) Blume. Scientific World, 9: 50-52.
- Paola, R.D., E. Mazzon, C. Muia, T. Genovese, M. Menegazzi, R. Zaffini, H. Suzuki and S. Cuzzocrea. 2005. Green tea polyphenols attenuates lung injury in Carrageean-induced pleurisy injury in mice. *Respir. Res.*, 6: 1465-9921.
- Pattanagul, W. and M. Thitisaksakul. 2008. Effects of salinity stress on growth and carbohydrate metabolism in three rice (*Oryza sativa* L.) cultivars differing in salinity tolerance. *Ind. J. Exp. Biol.* 46: 736-742
- Raymond, C. Rowe, Sian, C. Owen and Paul, J. Sheskey. 2009. Handbook of Pharmaceutical Excipients. 6<sup>th</sup> Edition. 369 pp.
- Rengasamy, P. 2006. World salinization with emphasis on Australia. J. Exp. Bot., 57: 1017-1023.
- Saeed, R. and R. Ahmad. 2009. Vegetative growth and yield of tomato as affected by the application of organic mulch and

gypsum under saline rhizosphere. Pak. J. Bot., 41(6): 3093-3105.

- Saeed, R. and R. Ahmad. 2012. Investigations on water conservation and supply of fertilizers through mulches under arid/ saline deserts. Ph.D. Thesis, University of Karachi, Pakistan.
- Saeed, R. and R. Ahmad. 2013. Effect of partial decomposed organic mulch in reducing salinity in rhizosphere to improve overall plant growth. *FUUAST J. Biol.*, 3(1): 79-86.
- Saqib, Z.A., J. Akhtar, M.A. Ul-Haq and I. Ahmed. 2012. Salt induced changes in leaf phenology of wheat plants are regulated by accumulation and distribution pattern of Na+ ion. *Pak. J. Agri. Sci.*, 49: 141-148.
- Siddiqi, E.H., M. Ashraf, M. Hussain and A. Jamil. 2009. Assessment of inter-cultivar variation for salt tolerance in safflower (*Carthamus tictorius* L.) using gas exchange characteristics as selection criteria. *Pak. J. Bot.*, 41(5): 2251-2259.
- Silva, E.C. da., R.J.M.C. Nogueira, F.P. de Araujo, N.F. de Melo and A.D. de Azevedo Neto. 2008. Physiological responses to salt stress in young umbu plants. *Environ. & Exp. Bot.*, 63: 147-157.
- Theunissen, J., P.A. Ndakidemi and C.P. Laubscher. 2010. Potential of vermicompost produced from plant waste on the growth and nutrient status in vegetable production. *Int. J. Phy. Sci.*, 5(13): 1964-1973.
- Ünlükara, A., A. Kurunc, G.D. Kesmez and E. Yurtseven. 2008. Growth and evapotranspiration of Okra (Abelmoschus esculentus (L.) Moench) as influenced by salinity of irrigation water. ASCE J. Irrig. & Drain. Eng., 134(2): 160-166.
- Ünlükara1, A., A. Kurunç, G.D. Kesmez, E. Yurtseven and D.L. Suarez. 2010. Effects of salinity on eggplant (*Solanum melongena* L.) growth and evapotranspiration. *Irrig. & Drain.*, 59(2): 203-214.
- Yemm, E.W. and A.J. Willis. 1954. The estimation of carbohydrates in plant extracts by anthrone. *Biochemical*. J., 57: 508-513.
- Zhao, X., J.R. Nechols, K.A. Williams, W.Q. Wang and E.E. Carey. 2009. Comparison of phenolic acids in organically and conventionally grown pak choi (*Brassica rapa L.* Chinensis). J. Sci. Food Agric., 89: 940-946.

(Received for publication 7 February 2015)