EFFECT OF DROUGHT STRESS ON GROWTH AND FLOWERING OF MARIGOLD (TAGETES ERECTA L.)

ATIF RIAZ^{1*}, ADNAN YOUNIS¹, ASIF RIAZ TAJ¹, ASMAT KARIM¹, USMAN TARIQ¹, SHOAIB MUNIR² AND SITWAT RIAZ³

¹Institute of Horticultural Sciences, University of Agriculture, Faisalabad, Pakistan ²Department of Horticulture, PMAS Arid Agriculture University, Rawalpindi, Pakistan ³Ayub Agriculture Research Institute (AARI) Faisalabad, Pakistan *Corresponding author's e-mail: atiff23@gmail.com

Abstract

Drought is an important abiotic stress that limits the plant growth and productivity. A pot experiment was conducted by using complete randomized design (CRD) with three replications (each replication contained three plants) to evaluate morphological and physiological attributes that can be used for characterization of drought tolerance in 2 varieties of Marigold (Super Giant & Inca F1). Four drought levels at 100% (control), 80%, 70% and 60% field capacity were maintained throughout the experiment. Morphological characteristics including plant height, number of leaves/plant, leaf firing percentage, leaf area, plant quality, root length, shoot fresh and dry weight, root fresh and dry weight and root-shoot ratio for fresh and dry weights were studied. Physiological parameters studied, were net CO_2 assimilation rate (Pn), transpiration rate (E), stomatal conductance (gs), sub-stomatal conductance, leaf water potential, water use efficiency Pn/E and chlorophyll content. Results showed that, overall plant quality of varieties decreased with the progression of drought stress where 70% F.C can be considered appropriate for acceptable plant quality, whereas Inca F1 performed better compared to Super Giant for all attributes studied.

Introduction

Drought is an important abiotic stress that limits the plant growth and efficiency (Yuyan *et al.*, 2007; Riaz *et al.*, 2010, Hamayun *et al.*, 2010). The severity of drought is unpredictable as it depends on many factors such as occurrence and distribution of rainfall, evaporative demands and moisture storing capacity of soils (Wery *et al.*, 1994).

The world's water supply is at alarming stage and going towards reduction which will become a worse in coming years due to global warming (Salinger et al., 2005; Cook et al., 2007), while future demand for rapidly increasing population pressures is likely to further aggravate the effects of drought (Somerville & Briscoe, 2001). Alike many other countries, Pakistan is also facing the severe problem of drought. Pakistan falls into arid and semi-arid regions, as about an area of 0.563 Mkm² out of 0.804 Mkm² of the total area of Pakistan is the arid land with an annual rainfall of less than 60 cm. In rain-fed areas mean annual rainfall is much below than the crop water requirements (Anon., 2003). Likewise, under irrigated conditions availability of water is not ensured for the whole year. It is estimated that 1/4th of total cultivated land of Pakistan (4.9 million ha) is drought prone (Khan & Qayyum, 1986) and situation is getting worse. All the provinces of Pakistan particularly major parts of Sindh and Baluchistan are experiencing the water deficit conditions since last few decades (Chandio, 2012) because rainfall is erratic and river flows have dropped. The unavailability of water and low rainfall are the major factors for converting large areas into deserts (Ashraf, 2006). Water in reservoirs also reached at dead level and the reservoirs have reduced capacity due to siltation. Like many countries Pakistan is also sucking out ground water more than the required rate of replenishing 'fossil' groundwater at an alarming rate (Anon., 2012) which can turn into a disaster.

For plants, this scarcity of water is a severe environmental constraint which effects photosynthesis and growth rate ultimately limiting their productivity (Yordanov et al., 2003; Ramanjulu & Sudhakar, 1997; Cornic & Massacci, 1996; Mwanamwenge et al., 1999). Plants also exhibit many biochemical and physiological changes under water deficit conditions (Pattangual & Madore, 1999, Kidokoro et al., 2009). Generation of reactive oxygen species (ROS) lead to lipid per oxidation (Chen et al., 2000; Sreenivasulu et al., 1999) protein degradation (Jiang & Zhang, 2001) and nucleic acid damages (Hagar et al., 1996). Under current scenario there is a dire need to develop strategies especially for ornamental Horticulture. Due to shortage of water worldwide trends in gardening are changing and many water saving techniques like Xeriscaping, use of alternate water sources, use of drought tolerant plant species, water wise and desert landscaping are gaining popularity.

Among these introducing and developing drought tolerant ornamental plants species is considered the most sustainable approach to cope with drought situation. Water needs of such plant species are about 50% of the water needs of non-drought tolerant plants. Among ornamental flowering plants, Marigold (Tagetes erecta L.) is considered one of them that can grow well under these conditions. It belongs to the family Compositae, and a genus of 52 species of annual and perennial herbaceous plants. They are native to the area stretching from the southwestern United States to Mexico and throughout South America. It is grown as ornamental crop both for loose flowers and as a landscape plant. It is used in landscape design due to its variable height (1-3 feet) and colour shades of flowers and is planted to form a solid mass of a color in beds. They have pinnate green leaves, and white, golden, orange, yellow, to an almost red floral heads typically 0.1 to 4-6 cm diameter, generally with both ray florets and disc florets (Edward, 1999). Keeping in view the importance and beauty of marigold a study was carried out to evaluate the effect of water deficit conditions on morphological and physiological attributes of marigold. This will also give an insight to select the tolerant varieties and ultimately help in breeding of the improved varieties.

Materials and Methods

A pot experiment was conducted at Rose Project, Institute of Horticultural Sciences, University of Agriculture Faisalabad, in which effect of drought was observed on two varieties of Marigold (*Tagetes erecta* L.) i.e., Marigold Super giant (Hamzaden, The Netherlands) and Inca F1 (Goldsmith, USA).

The seeds were sown in seed germination trays using peat moss as growth media. Seeds were irrigated daily with tap water till germination was completed. After 24 days of sowing, seedlings were transplanted into plastic pots containing a mixture of sand, silt and leaf compost (1:1:1). Pots were arranged in complete randomized design (CRD) with three replications and each replication had three plants. Seedlings were allowed to establish for 20 days before treatment started. Three drought levels i.e., 80%, 70%, 60% along with 100% F.C (control) were maintained throughout the experiment.

Data collection was started after 18 days of drought application. Morphological characters including plant height (cm), number of leaves/plant, leaf firing percentage (Carrow & Duncan, 2003), leaf area (cm²) (Parsons, 1982) and plant quality (Huang, 2004) were calculated every 15th day, whereas net CO₂ assimilation rate (Pn), stomatal conductance (gs), sub-stomatal conductance (Mosaad et al., 1995), transpiration rate (Subrahmanyam et al., 2006), water use efficiency (WUE) (Rafiq et al., 2005) and leaf water potential (Makela et al., 1998) were estimated every month using an open system LCA-4 ADC portable infrared gas analyzer (IRGA) (Analytical Development Company, Hoddesdon, England). Chlorophyll content (a, b and total) were determined using method of Aron (1995) and Taiz & Zeiger (2002) every 15th day till harvesting. Plants were uprooted carefully, washed with distilled water and root length (cm) was measured. Leaves, branches and roots were separated and shoot, root fresh weight (g) and root-shoot ratio of fresh weight (Bush, 1995) was estimated. Later, plant parts were dried in an oven at 65°C to constant weight for shoot and root dry weight (Dubey, 1997; Chaves & Oliveria, 2004). Data were analyzed statistically following analysis of variance technique (ANOVA) (Steel et al., 1997), using STATISTICA computer program. Means of variation were distinguished by least significance difference test at p < 0.05.

Results and Discussion

Results showed that drought had a highly significant effect on plant height, number of leaves/plant and plant quality. Whereas it had significant effect on leaf firing percentage, leaf area and root length. Among drought stress treatments, maximum plant heights i.e., 41.9cm and 23.0cm were observed in both varieties (Super giant and Inca F1 respectively) when grown under control condition (100% F.C), while these were minimum (25.3cm, 13.5 cm) at 60% F.C (Fig. 1). Between varieties, maximum plant height (33.9cm) was recorded in Super Giant on average as it was a taller variety compared to Inca F1. In this study, better response was achieved by the Inca F1, under drought stress conditions, which showed relatively lesser declines in plant height (Table 1) with the increase in drought stress compared to Super Giant which failed to maintain the decent plant height. Significant interaction among different plant cultivars and water stress treatments has been discussed by many scientists already (Ashraf & Khan, 1993; Dhanda et al., 2004; Asghari et al., 2009).

It was also observed that drought stress decreased number of leaves in both Super Giant and Inca F1 varieties from 100% F.C (control) (18.33 and 26.0, respectively) to 60% F.C. (7.0 and 9.66, respectively) (Fig. 2). Among varieties, more average number of leaves per plant (16.5) were recorded in Inca F1 on all drought treatments compared to Super Giant (12.6) because that was short and compact variety. Although relative decrease in number of leaves was lesser in Super Giant compared to Inca F1 (Table 1). Reason for decrease in number of leaves with increase in drought might be that drought inhibits growth in association with changes in cell size and division resulting in reduced leaf production and promoting senescence and abscission (Karamanos, 1980). This reduction of leaf number under drought stress (Maqsood & Ali, 2007) could probably be one of the drought tolerance mechanisms or water conservation strategy (Jones, 1992) under the limited soil moisture available. The reduction in the number of leaves is also observed in Conocarpus erectus under drought stress (EI-Juhany & Aref, 2005). This inhibition of leaf formation also decreases volume and size of new leaf tissues resulting decrease in leaf area which was reduced to 30.33cm² and 39cm² at 60% F.C from 59.67cm² and 61.67cm² at 100% F.C in both Super Giant and Inca F1 varieties, respectively (Fig. 3). The increment in water stress caused the reduction in leaf area where leaf became spindle and remained in a stunted state (Warrag & Hall, 1984) to avoid the excessive transpiration with low stomatal density (Parsons, 1982) until they were rewatered. This is a special mechanism in plants to tolerate the water stress. Our result concurs with the Kozlowski (1982) whose results also show decreasing growth of forest trees due to water stress in details.

Table 1. Relative reduction in morphological characters of Marigold with the progression of drought stress.

Drought treatments	Plant height (cm)		Number of leaves/plant		Leaf area (cm ²)		Plant quality	
	Super giant	Inca F1	Super giant	Inca F1	Super giant	Inca F1	Super giant	Inca F1
80% FC	4.17	1.90	4.33	8.34	7.33	6.00	0.40	0.77
70% FC	6.70	4.43	3.00	5.00	12.33	12.33	0.60	0.23
60% FC	5.70	3.20	4.33	3.00	9.67	4.33	0.67	0.43

Water is an important constituent of plant body but excess or deficit leads to death of tissues, which appear in the form of leaf firing. Leaf firing provides a good assessment of overall drought resistance (Carrow & Duncan, 2003) of ornamental plants. The comparison of means in Fig. 4 showed that the leaf firing percentage reached up to 100% in Inca F1 while it remained 71% in Super Giant at 60 % F.C. which indicates that Inca F1 possesses poor dehydration avoidance for extended periods of drought compared to Super Giant, though these varieties did not perform bad at 70% F.C. Increase in percentage of leaf firing was might be due to smaller root lesser density and biomass. depth. higher evapotranspiration rate during progressive water stress (Sifers & Beard, 2000). Leaf firing is the major characteristic considered to estimate the quality of ornamental plants along with color, height, plant health, insects/disease attack and other biotic and abiotic stress. Between the two varieties overall Inca F1 retained better quality after an evident reduction from 3.4 at 100% F.C to 2.0 at 60% F.C, (Fig. 5) while plant quality of Super Giant reduced to 1.63 at 60% F.C. Plant quality was most probably affected by the burning of tissues and these results are in the confirmation with the findings of (Jiang & Huang, 2001; Huang, 2004).

Plants take water and minerals through roots to sustain life and compete for nutrition. When plants are grown under stress i.e. salt or water stress, the competition is more pronounced (Nadeem et al., 2012; Riaz et al., 2010; Hameed et al., 2008) and roots define the tolerance of plants against stress under such conditions. Results in Fig. 6 show that the overall trend of root length for both the cultivars was increasing in the beginning and then decreasing as drought level increased. It was also observed that, root length between both of the varieties was highly significantly different where better response was achieved by the Inca F1, under drought stress conditions. Super Giant attained maximum root length (8.85 cm) at 100% F.C, whereas for Inca F1 it was at 80% F.C (8.40 cm). These varieties had minimum root length (6.05 cm and 7.45 cm, respectively) at 60% F.C. The reason for better performance of Inca F1 could be that its root system might have developed certain mechanism to cope with drought stress. Similar to our results, Passioura (1982) also reported that the reduction in the growth of the roots due to low water supply includes the root characteristics especially root length,

root density and root thickness. Root system that enhances the ability of a plant to capture water is a fundamental adaptation mechanism to drought.

The analysis of variance revealed that overall growth of plants was effected by the drought stress, where drought had highly significant effect on shoot fresh and dry weight, root fresh and dry weight, and significant effect on the shoot-root ratio of these weights. There was again a decreasing trend of shoot fresh and dry weight as well as root fresh and dry weight with the increase in drought stress (Table 2). On average both varieties had maximum shoot fresh and dry weights at 100 % F.C. and least at 60 % F.C. Shoot fresh weight was particularly more of Super Giant, may be because it was a tall variety which produced more green biomass. However, rest of the growth parameters were more in weight in case of Inca F1, comparatively. Results in Table 2 also show that beside the less production of overall biomass, Super Giant variety remained more consistent in its growth particularly of root fresh and dry weights with the progression of drought stress, compared to Inca F1 hybrid. Production of dry mass is directly related to the amount of water transpired as there is reduction in growth of plants by alerting either the efficiency with which photosynthates aid to new growth or the rate at which they are used in maintaining the existing dry matter (Dubey, 1997). Plant growth and productivity under drought stress is strongly related to the process of dry matter partitioning and the spectral and temporal root distribution, biomass allocation to root and quantity and the length of functional roots increase under water stress (Pardo et al., 1998; Morgan & Candon, 2002) where higher root growth under water deficit condition can increase drought tolerance in plants (Chaves & Oliveria, 2004).

Root-shoot ratio helps to assess the overall health of plants and is used to evaluate the stress avoidance potential of plants (Bush, 1995). Results (Fig. 7) show that overall both Super Giant Inca F1 and had maximum root-shoot ratio for fresh weight (0.60 & 0.54 respectively) at 60% F.C and least shoot-root ratio (0.25 & 0.37, respectively) at 80% F.C. Plants of many species respond to drought by increasing the proportion of assimilate diverted to growth and thus, increase the shoot-root ratio and the volume of soil water available to plant. Increase in the root-shoot ratio can due to differential sensitivities of the root and shoots to endogenous ABA, or to a greater osmotic adjustment in roots compared with shoots (Samarah *et al.*, 2007) under stress conditions like drought.

Drought treatments	Shoot fresh wt. (g)		Shoot dry wt. (g)		Root fresh wt. (g)		Root dry wt. (g)	
	Super giant	Inca F1	Super giant	Inca F1	Super giant	Inca F1	Super giant	Inca F1
100% FC	13.86	11.73	5.86	6.16	3.70	6.36	3.30	5.30
80% FC	10.0	9.60	5.20	6.03	2.56	5.26	2.33	3.96
70% FC	5.53	6.46	3.76	4.70	2.26	2.63	2.03	2.43
60% FC	3.76	3.90	2.60	3.40	2.26	1.46	2.00	1.33

Table 2. Effect of drought stress on growth of Marigold.

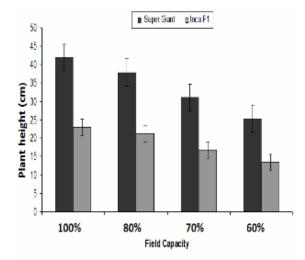


Fig. 1. Effect of drought stress on plant height (cm) of marigold varieties.

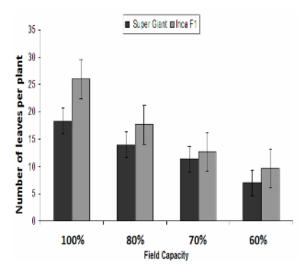


Fig. 2. Effect of drought stress on number of leaves of marigold varieties.

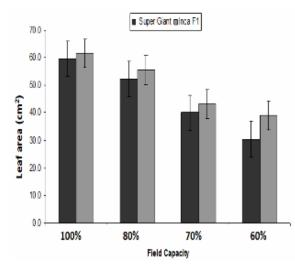


Fig. 3. Effect of drought stress on leaf area (cm2) of marigold varieties.

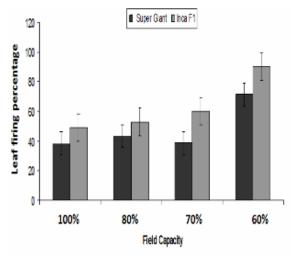


Fig. 4. Effect of drought stress on leaf firing percentage of marigold varieties.

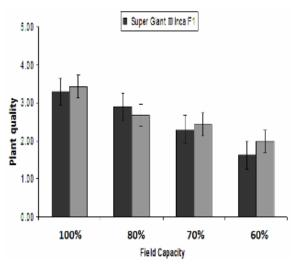


Fig. 5. Effect of drought stress on plant quality of marigold varieties.

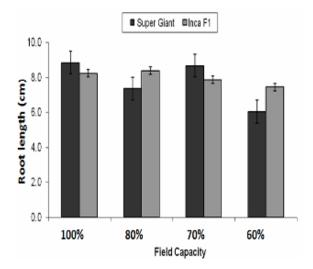


Fig. 6. Effect of drought stress on root length of marigold varieties.

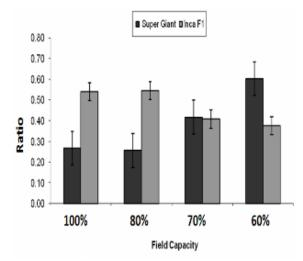


Fig. 7. Effect of drought stress on root-shoot ratio fresh weight of marigold varieties

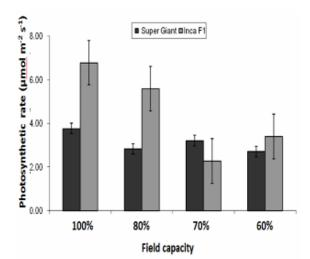


Fig. 8. Effect of drought stress on net CO2 assimilation in marigold varieties.

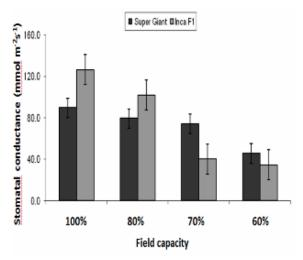


Fig. 9. Effect of drought stress on stomatal conductance of marigold varieties.

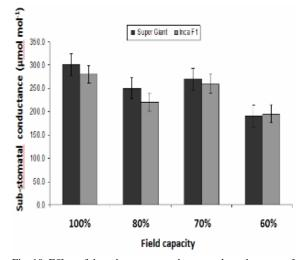


Fig. 10. Effect of drought stress on sub-stomatal conductance of marigold.

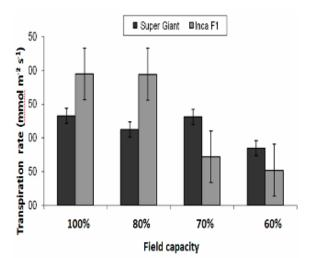


Fig. 11. Effect of drought stress on transpiration rate of marigold varieties.

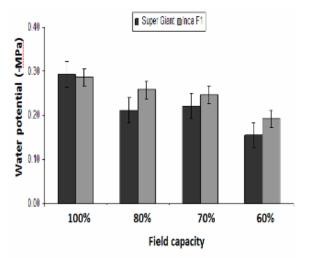


Fig. 12. Effect of drought stress on leaf water potential of marigold varieties.

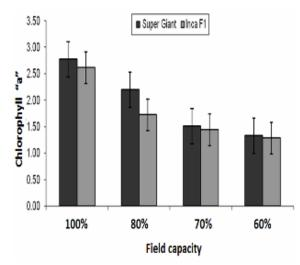


Fig. 13. Effect of drought stress on chlorophyll "a" in marigold varieties.

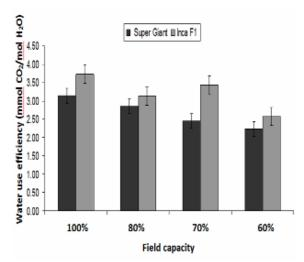


Fig. 15. Effect of drought stress on water use efficiency of marigold varieties.

Net CO₂ assimilation and stomatal conductance in marigold varieties were also significantly affected by the drought stress, whereas it had highly significant effect on transpiration rate, sub stomatal conductance and leaf water potential, though it remained non-significant for water use efficiency of plants. A marked reduction in net CO₂ assimilation was observed with the decrease in field capacity of growth media used in this study. Maximum plant net CO₂ was observed in plants grown under control (100% F.C) (3.77 μ mol m⁻² s⁻¹ & 6.78 μ mol m⁻² s⁻¹ respectively) in Super Giant and Inca F1 varieties while it was minimum (2.71 μ mol m⁻² s⁻¹ & 3.40 μ mol m⁻² s⁻¹ respectively) at 60% F.C (Fig. 8). Between the two varieties Inca F1 possessed better net CO_2 (3.40 µmol m⁻² s⁻¹ ¹) under drought conditions compared to the Super Giant $(2.71 \ \mu \text{mol} \ \text{m}^{-2} \ \text{s}^{-1})$. The plant growth is controlled by the photosynthesis which is not only helpful in developing the structural but also non structural compounds necessary for proper plant growth. Results of present study are also in

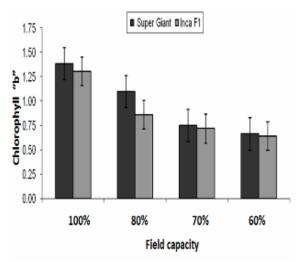


Fig. 14. Effect of drought stress on chlorophyll "b" in marigold varieties.

accordance with the findings in wheat crop under water stress conditions where water stress caused a significant reduction in net CO₂ (Mosaad *et al.*, 1995; Setter *et al.*, 2001; Lawlor & Cornic, 2002; Jaleel *et al.*, 2008; Farooq *et al.*, 2009) resulting in reduced the biomass of plant. Under drought stress stomatal closure (causing reduced leaf internal CO₂ concentration (*Ci*) can be considered a major reason for reduced rates of leaf photosynthetic (Chaves, 1991; Cornic, 2000; Flexas *et al.*, 2004) in this study.

Stomatal conductance (gs) and sub stomatal conductance are also important parameters to screen the different varieties for drought tolerance. Results regarding stomatal conductance shown in Fig. 9 indicate that maximum stomatal conductance was in variety Inca F1 at 100 % FC (126.29 mmol m⁻²s⁻¹) which greatly reduced at 70% (40.0 mmol $m^{-2}s^{-1}$) and 60% F.C (34.6 mmol $m^{-2}s^{-1}$). This was even below than Super Giant (74.20 mmol m⁻²s⁻ & 45.63 mmol $m^{-2}s^{-1}$) at 70% and 60% F.C, respectively. Sub-stomatal conductance of Super Giant remained high compared to Inca F1 except at 60% F.C (Fig. 10), which was 195 µmol mol⁻¹ and 190 µmol mol⁻¹ respectively for both varities. However, gs never fell to zero, in this study indicating that varieties maintained stomatal conductance at low water potentials. Similar response was also described by Mosaad et al., (1995) in wheat crop under water stress conditions which is consistent with the general behavior of closure of stomata in plants to conserve moisture inside plant body (Willmer & Fricker, 1996, Nakashima et al., 2000).

Transpiration rate plays a major role in estimating drought tolerance of plants. Varieties which allow less loss of water from leaves through stomata retaining more water are supposed to be more drought tolerant. Data regarding transpiration rate of two varieties influenced by water stress is shown in Fig. 11, which indicates that Super Giant had more transpiration rate (1.15 mmol m⁻² s⁻¹) on average, compared to Inca F1 (1.28 mmol m⁻² s⁻¹), which may be due to bigger and lose plant structure of Super Giant which exposes leaves more to the air. Though, Inca F1 transpired water on higher rate (1.95 mmol m⁻² s⁻¹) at 100% FC when abundant of water was available to roots (de Souza *et al.*, 2005) and it drastically reduced at 70% (0.72 mmol m⁻² s⁻¹)

and 60% F.C (0.52 mmol m² s⁻¹) respectively. Such results clearly reflect tendency of Inca F1 to conserver moisture inside the plant under excessive water stress. The similar response was also showed by wheat crop under water stress conditions (Subrahmanyam *et al.*, 2006; Siddique *et al.*, 1999; Jaleel *et al.*, 2007). It is well documented that drought affects growth (see Introduction) and also reduces stomatal conductance (Akyeampong, 1985) which can cause reduction in transpiration under drought stress (Akyeampong, 1985; Hall & Schulze, 1980).

In case of leaf water potential decrease was more pronounced when water deficit were imposed at earlier stage in Inca F1 though it retained more leaf water potential on average compared to Super Giant (Fig. 12). The decrease in leaf water potential due to water deficit as observed in the present study has earlier been reported in sunflower by Luisa et al., (1995) and in wheat by Singh et al., (1990). Changes in leaf water potential of the varieties might be attributable to a change in osmotic pressure (Siddique et al., 2000). Between the varieties studied, highest water potentials were measured in Inca F1, implying a drought avoidance response (Fotelli et al., 2000). Pennypacker et al., (1990) also found a similar decrease of leaf water potential in alfalfa as result of drought stress. The simultaneous reduction in stomatal conductance with decreasing water potentials in this study reveals it as an indicator of conservative water use (Aussenac & Valette, 1982; Turner, 1986; Archer & Rambal, 1992; Castell et al., 1994) in marigold.

It is generally known that photosynthetic efficiency depends on photosynthetic pigments such as chlorophyll "a" and chlorophyll "b" which play an important role in photochemical reactions of photosynthesis (Taiz & Zeiger, 2002). Drought stress has capacity to inhibit the photosynthesis of plants by affecting cholorophyll components, causing changes in chlorophyll content, and damaging the photosynthetic apparatus in plants (Iturbe Ormaetxe et al., 1998). Effect of water stress on chlorophyll a and b was also highly significant whereas it was found significant for total chlorophyll contents in this study. When water stress was applied chlorophyll a and b were reduced to the lowest values of 1.32 mg/g and 0.66 mg/g, respectively at 60% F.C for Super Giant as well as for Inca F1 (1.28 mg/g & 0.64 mg/g, respectively) (Fig. 13 & 14). These results are in agreement with some earlier studies by Ommen et al., (1999), Manivannan et al., (2007) and Mafakheri et al., 2010. Tough chlorophyll "a" was less affected than chlorophyll "b" in water deficiency. This decrease in chlorophyll under drought stress is mainly the result of damage to chloroplasts caused by active oxygen species (Smirnoff, 1995).

Water use efficiency (WUE) shows the efficient use of water by the plants in stress condition where both of these marigold varieties differed significantly with respect to water use efficiency. Between these varieties Inca F1 showed higher value ($3.72 \text{ mmol } \text{CO}_2/\text{ mol } \text{H}_2\text{O}$) for water use efficiency on average than that of Super giant ($3.13 \text{ mmol } \text{CO}_2/\text{mol } \text{H}_2\text{O}$) proving that it possess better drought tolerance under all drought treatments. Epron & Dreyer (1990) also concluded that species with increased water-use efficiency with increasing drought severity can be well-adapted to drought conditions. Similar results have been reported by Rafiq *et al.*, (2005) and Cortazar *et al.*, (1995).

References

- Akyeampong, E. 1985. Seed yield, water use, and water use efficiency of cowpea in response to drought stress at different developmental stages. Ph.D. Thesis, Cornell University.
- Anonymous. 2003. Agriculture Statistics of Pakistan, Min. Food, Agric. Islamabad, Pakistan.
- Anonymous. 2012. Asia, US plains facing water extraction crisis. The Express Turbine. http:// tribune.com.pk/ story/419560/asia-us-plains-facing-water-extraction-crisis/ (assessed 11-8-12).
- Archer, G. and S. Rambal. 1992. Comparative water relations of four Mediterranean oak species. *Vegetation*, 99(100): 177-184.
- Arnon, D.I. 1995. Divergent pathways of photosynthetic electron transfer: the autonomous oxygenic and anoxygenic photosystems. *Photosynth. Res.*, 46: 47-71.
- Asghari, M.T., J. Daneshian and H.A. Farahani. 2009. Effects of drought stress and planting density on quantity and morphological characteristics of chicory (*Cichorium intybus* L.). Asian J. Agri. Sci., 1(1): 12-14.
- Ashraf, M. 2006. Tolerance of some potential forage grasses from arid regions of Pakistan to Pakistan to salinity and drought. *Biosaline Agri.and Salinity Tolerance in Plants*, pp. 15-27.
- Ashraf, M.Y. and A.H. Khan. 1993. Effect of drought stress on wheat plant in early stages. *Pak. J. Agri. Res.*, 14(4): 261-269.
- Aussenac, G. and J.C. Valette. 1982. Comportement hydrique estival de *Cedrus atlantica* Manetti, *Quercus ilex* L. et *Quercus pubescens* Willd. et de divers pins dans le Mont Ventoux. Ann. For. Sci., 39: 41-62.
- Bush, D.S. 1995. Calcium regulation in plant cells and its role in signaling. Annu. Rev. Plant. Physiol. Plant Mol. Biol., 46: 95-122.
- Carrow, R.N. and R.R. Duncan. 2003. Improving drought resistance and persistence in turf-type tall fescue. *Crop Sci.*, 43: 978-984.
- Castell, C., J. Terradas and J.D. Tenhunen. 1994. Water relations, gas exchange, and growth of resprouts and mature plant shoots of *Arbutus unedo* L. and *Quercus ilex* L. Oecologia, 98: 201-211.
- Chandio, R. 2012.Thar, other areas may face severe drought. The Nations. http://www.nation.com.pk/pakistan-newsnewspaper-daily-english-online/national/23-Aug-2012/tharother-areas-may-face-severe-drought-says-report (accessed 27-8-2012)
- Chaves, M.M. 1991. Effects of water deficits on carbon assimilation. J. Exp. Bot., 42: 1-16.
- Chaves, M.M. and M.M. OLiveria. 2004. Mechanisms underlying plant resilience to water deficit prospects for water saving agriculture. J. Exp. Bot., 55(407): 2365-2384.
- Chen, W.P., P.H. Li. and T.H.H. Chen. 2000. Glycinebetaine increases chilling tolerance and reduces chilling-induced lipid peroxidation in *Zea mays L., Plant Cell Environ.*, 23: 609-618.
- Cook, E.R., R. Seager, M.A. Cane and D.W. Stahle. 2007. North-American drought reconstructions: causes, and consequences. *Earth Sci. Rev.*, 81: 93-134.
- Cornic, G. 2000. Drought stress inhibits photosynthesis by decreasing stomatal aperture not by affecting ATP synthesis. *Trends Plant Sci.*, 5: 187-188.
- Cornic, G. and A. Masacci. 1996. Leaf photosynthesis under drought stress. In: *Photosynthesis and the environment*. (Ed.): N.R. Baker, Kluwer Acad. Publs, pp. 347-366.
- Cortazar, R.M., A.U. Munoz, O.J.L. Rodriguez and A.L. Hernandez. 1995. Transpiration dynamics and efficiency in three genotypes of wheat under water stress. *Tevista Fitotenia Mexicana*, 18(2): 151-162.

- Dhanda, S.S., G.S. Sethi and R.K. Behl. 2004. Indices of drought tolerance in wheat genotypes at early stages of plant growth. J. Agron. Crop Sci., 190: 1-6.
- Dubey, R.S. 1997. Photosynthesis in plants under stressful conditions. In: *Handbook of Photosynthesis*. (Ed.): M. Passakarli, New York, Marcel Decker. 859-875.
- Edward, F.G. 1999. Fact Sheet FPS-569, Florida Cooperative Extension Service, Institute of Food and Agricultural Sciences, University of Florida.
- EI-Juhany, I. and M.I. Aref. 2005. Growth and dry matter partitioning of Lenceana leucocephala trees as affected by water stress. *Alexandria J. Agric. Res.*, 44(2): 237-259.
- Epron, D. and E. Dreyer. 1990. Stomatal and non-stomatal limitation of photosynthesis by leaf water deficits in three oak species: a comparison of gas exchange and chlorophyll a fluorescence data. *Ann. Sci. For.*, 47: 435-450.
- Farooq, M., A. Wahid, N. Kobayashi, D. Fujita and S.M.A. Basra. 2009. Plant drought stress: effects, mechanisms and management. *Agron. Sustain. Dev.*, 29: 185-212.
- Flexas, J., J. Bota, F. Loreto, G. Cornic and T.D. Sharkey. 2004. Diffusive and metabolic limitations to photosynthesis under drought and salinity in C3 plants. *Plant Bio.*, 6: 269-279.
- Fotelli, M.N., K.M. Radoglou and H.I.A. Constantinidou. 2000. Seedling responses to water stress in mediterranean *quercus* species. *Tree Physiol.*, 20: 1065-1075.
- Hagar, H., N. Ueda and V.S. Shal. 1996. Role of reactive oxygen metabolites in DNA damage and cell death in chemical hypoxic injury LLC-PK1 cells. *Amer. J. Physiol.*, 271: 209-215.
- Hall, A.E. and E.D. Schulze. 1980. Stomatal responses and possible interrelation between stomatal effects on transpiration and CO₂ assimilation. *Plant, Cell Environ.* 3: 467-474.
- Hamayun, M., E.Y. Sohn, S.A. Khan, Z.K. Shinwari, A.L. Khan and I.J Lee. 2010. Silicon alleviates the adverse effects of salinity and drought stress on growth and endogenous plant growth hormones of soybean (*Glycine max L.*). *Pak. J. Bot.*, 42(3): 1713-1722.
- Hameed, M., N. Naz, M.S. Aqeel, A. Islam-ud-din and A. Riaz. 2008. Morphological adaptations of some grasses from the salt range, Pakistan. *Pak. J. Bot.*, 40(4): 1571-1578.
- Huang, B. 2004. Recent advances in drought and heat stress physiology of turfgrass. A review: Acta Hort., 661: 185-192.
- Iturbe Ormaetxe, I., P.R. Escuredo, C. Arrese-Igor and M. Becana. 1998. Oxidative damage in pea plants exposed to water deficit or paraquat. *Plant Physiol.*, 116: 173-181.
- Jaleel, C.A., P. Manivannan, B. Sankar, A. Kishorekumar, R. Gopi, R. Somasundaram and R. Panneerselvam. 2007. Induction of drought stress tolerance by ketoconazole in *Catharanthus roseus* is mediated by enhanced antioxidant potentials and secondary metabolite accumulation. *Colloids Surf. B: Biointerfaces*, 60: 201-206.
- Jaleel, C.A., R. Gopi, B. Sankar, M. Gomathinayagam and R. Panneerselvam. 2008. Differential responses in water use efficiency in two varieties of *Catharanthus roseus* under drought stress. *Comp. Rend. Biol.*, 331: 42-47.
- Jiang, M. and J. Zhang. 2001. Effect of abscisic acid on active oxygen species, antioxidative defense system and oxidative damage in leaves of maize seedlings. *Plant Cell Physiol.*, 42: 1265-1273.
- Jones, H.G. 1992. *Plants and microclimate; a quantitative approach to environmental Physiology* (2nd Edition). Cambridge University Press, Cambridge, UK.
- Karamanos, A.S. 1980. Water stress and leaf growth of field beans (*Vicia faba*) in the field: Leaf number and total area. *Ann. Bot.* 42: 1393-1402.
- Khan, A.R. and A. Qayyum. 1986. Management of rainfed farming. *Prog. Farm*, 6: 6-14.

- Kidokoro, S., K. Maruyama, K. Nakashima, Y. Imura, Y. Narusaka, Z.K. Shinwari, Y. Osakabe, Y. Fujita, J. Mizoi, K. Shinozaki and K. Yamaguchi-Shinozaki. 2009. The phytochrome-interacting factor PIF7 negatively regulates *DREB1* expression under circadian control in *Arabidopsis*. *Plant Physiology*, 151(4): 2046-2057.
- Kozlowski. T.L. 1982. Water supply and tree growth, Part I. Water deficits. For. Abstr., 43: 57-95.
- Lawlor, D.W. and G. Cornic. 2002. Photosynthetic carbon assimilation and associated metabolism in relation to water deficits in higher plants. *Plant Cell Environ.*, 25: 275-294.
- Luisa, C., M. Sgherri and F. Navari-Izzo. 1995. Sunflower seedlings subjected to increasing water deficit stress: oxidative stress and defence mechanisms. *Physiol. Plant* 93: 25-30.
- Mafakheri1, A., A. Siosemardeh, B. Bahramnejad, P.C. Struik and Y. Sohrabi. 2010. Effect of drought stress on yield, proline and chlorophyll contents in three chickpea cultivars. *Aust. J. Crop Sci.*, 4(8): 580-585.
- Makela, P., K. jokinen, M. Konlturi, P. Peltonen-Sainio, E. Pheu and S. Somersalo. 1998. Foliar application of glycinebetaine a novel product from sugar beet as an approach to increase tomato yield. *Indust. Crops Prod.*, 7: 179-178.
- Manivannan, P., C.A. Jaleel, B. Sankar, A. Kishorekumar, R. Somasundaram, G.M.A. Lakshmanan and R. Panneerselvam. 2007. Growth, biochemical modifications and proline metabolism in *Helianthus annuus L*. as induced by drought stress. *Colloids and Surfaces B: Biointerfaces*, 59: 141-149.
- Maqsood, M. and S.N.A. Ali. 2007. Effects of drought on growth, development, radiation use efficiency and yield of finger millet (*Eleucine coracana*). *Pak. J. Bot.*, 39(1): 123-134.
- Morgan, J.M. and A.G. Condon. 2002. Water use, grain yield and osmoregulation in wheat. Aust. J. Plant Physiol., 13: 523-532.
- Mosaad, M.G., G. Ortiz-Ferranru and V. Mahalakshmi. 1995. Tiller development and contribution to yield under different moisture regimes in two *triticum* species. J. Agri. Crop Sci., 36(6): 982-986.
- Mwanamwenge, J., S.P. Loss, K.H.M. Siddique and P.S. Cocks. 1999. Effect of water stress during floral initiation, flowering and podding on the growth and yield of fababean (*Vicia faba L.*). *Europ. J. Agron.*, 11: 1-11.
- Nadeem, M., A. Younis, A. Riaz, M. Hameed, T. Nawaz and M. Qasim. 2012. Growth response of cultivars of bermuda grass (*Cyanodon dactylon L.*) to salt stress. *Pak. J. Bot.*, 44(4): 1347-1350.
- Nakashima, K., Z.K. Shinwari, S. Miura, Y. Sakuma, M. Seki, K. Yamaguchi-Shinozaki and K. Shinozaki. 2000. Structural organization, expression and promoter activity of an Arabidopsis gene family encoding DRE/CRT binding proteins involved in dehydration- and high salinity-responsive gene expression. *Plant Molecular Biology*, 42(4): 657-665.
- Ommen, O.E., A. Donnelly, S. Vanhoutvin, M. van Oijen and R. Manderscheid. 1999. Chlorophyll content of spring wheat flag leaves grown under elevated CO₂ concentrations and other environmental stresses within the ESPACE-wheat project. *Eur. J. Agron.*, 10: 197-203.
- Pardo, J.M., M.P. Reddy, S. Yang, A. Maggio, G.H. Huh, T. Mutasumoto, M.A. Coca, H. Koiwa, D.J. Yun, A.A. Watad, R.A. Bressan and P.M. Hasegawa. 1998. Stress signaling through Ca2+calmodulin-dependent protein phosphatase calcineurin mediates salt adaptation in plants. *Proc. Natl. Acad. Sci.* USA. 95: 9681-9686.
- Parsons, L.R. 1982. Plant responses to water stress. In: *Breeding plants for less favorable environments*. (Eds.): M.N. Christiansen and C.F. Lewis, pp. 175-192.

- Passioura, J.B. 1982. The role of root system characteristics in the drought resistance of crop plants. In: *Drought resistance in crops with the emphasis on rice*, IRRI, Loss Banos, Philippines, 71-82.
- Pattangual, W. and M. Madore. 1999. Water deficit effects on raffinose family oligosaccharide metabolism in Coleus. *Plant Physiol.*, 121: 998-993.
- Pennypacker, B.W., K.L. Leath, W.L. Stout and R.R. Hill. 1990. Technique for simulating field drought stress in greenhouse. *Agron. J.*, 82: 951-957.
- Rafiq, M., A. Hussain, A. Ahmad, S.M.A. Basra, A. Wajid, J. Anwar, M. Ibrahim and M.A. Goheer. 2005. Effect of irrigation on agronomic traits of wheat (*Triticum aestivum* L.). *Int. J. Bio. & Biotech.*, 2(3): 751-759.
- Ramanjulu, S. and C. Sudhakar. 1997. Drought tolerance is partly related to amino acid accumulation and ammonia assimilation: a comparative study in two mulberry genotypes differing in drought sensitivity. *J. Plant Physiol.*, 150(1997): 345-350.
- Riaz, A., A. Younis, M. Hameed and S. Kiran. 2010. Morphological and biochemical responses of turf grasses to water deficit condition. *Pak. J. Bot.*, 42(5): 3441-3448.
- Salinger, M.J., M.V.K. Sivakumar and R. Motha. 2005. Reducing vulnerability of agriculture and forestry to climate variability and change: Workshop summary and recommendations. *Climatic Change*, 70(1-2): 341-362.
- Samarah, N., R. Mullen and S. Cianzio. 2007. Size distribution and mineral nutrients of soybeanseeds in response to drought stress. J. Plant Nutr., 27(5): 815-835.
- Setter, T.L., A.F. Brain and J. Melkonian, 2001. Loss of kernel set due to water deficit and shade in maize: Carbohydrate supplies, ABA and cytokinin. *Crop Sci.*, 41(5): 153-1540.
- Siddique, B.M.R., A. Hamid and M.S. Islam. 1999. Drought stress effect on photosynthetic rate and leaf gas exchange of wheat. *Bot. Bull. Acad.*, 40: 141-145.
- Siddique, M.R.B., A. Hamid and M.S. Islam. 2000. Drought stress effects on water relations of wheat. *Bot. Bull. Acad. Sin.*, 41: 35-39.
- Sifers, S.I. and J.B. Beard. 2000. Comparative inter- and intraspecific leaf firing soil drying. *Intl. Turfgrass Soc. Res. J.*, 9: 291-296.

- Singh, M., J.P. Srivastava and A. Kumar. 1990. Effect of water on water potential components in wheat genotypes. *Indian J. Plant Physiol.*, 33: 312-317.
- Smirnoff, N. 1995. Antioxidant systems and plant response to the environment. In: *Environment and Plant Metabolism: Flexibility and Acclimation*. (Ed.): V. Smirnoff. BIOS Scientific Publishers, Oxford, UK.
- Somerville, C. and J. Briscoe. 2001. Genetic engineering and water. Sci. Direct., 292-317.
- Sreenivasulu, N., S. Ramanjulu, K. Rmachandra-Kini, H.S. Prakash, H. Shekar-Shetty, H.S. Savithri and C. Sudhakar. 1999. Total peroxidase activity and peroxidase isoforms as modified by salt stress in 2 cultivars of fox-tail millet with differential salt tolerance. *Plant Sci.*, 141(1): 1-9.
- Steel, R.G.D., J.H. Torrie and D.A. Dickey. 1997. Principles and procedures of statistics, A biometrical approach. McGraw Hill Co, New York. 178-182.
- Subrahmanyam, D.N. Subash, A. Haris and A.K. Sikka. 2006. Influence of water stress on leaf photosynthetic characteristics in wheat cultivars differing in their susceptibility to drought. Springer, Heidelberg, Allemagne (1967) (Revue) vol. 44, pp. 125-129.
- Taiz, L. and E. Zeiger. 2002. *Plant Physiology*, 3rd Edition. Senauer Assoc., Sunderland. MA. 690 pps.
- Turner, N.C. 1986. Adaptation to water deficits: a changing perspective. Aust. J. Plant Physiol., 13: 175-190.
- Warrag, M.O.A. and A.E. Hall. 1984. Reproductive responses of cowpea (Vigna unguiculata L. Walp) to heat stress. II. Responses to night air temperature. Field Crops Res. 8: 17-33.
- Wery, J., S.N. Silim, E.J. Knights, R.S. Malhotra and R. Cousin. 1994. Screening techniques and sources and tolerance to extremes of moisture and air temperature in cool season food legumes. *Euphytica*, 73-83.
- Wilmer, C. and M. Fricker. Stomata. 1996. Stomata. Ed. 2. Vol. 135. Chapman and Hall; London.
- Yordanov, I., V. Velikova and T. Tsonev. 2003. Plant responses to drought and stress tolerance. *Bulg. J. Plant Physiol.* (Special issue), 187-206.
- Yuyan, A.N., L. Zongsuo, H. Ruilian and L. Guobin. 2007. Effects of soil drought on seedling growth and water metabolism of three common shrubs in Loess Plateau, Northwest China. Front. For. China., 2: 410-416.

(Received for publication 1 September 2012)